# é-GRO Edible Alert



owen.367@osu.edu

Volume 8 Number 6 March 2023

2023 Sponsors

# Managing Substrate pH and Fertility of Containerized Herbs

Containerized culinary herbs are best grown when a substrate pH of 5.8 to 6.2 is maintained and 100 to 150 ppm N is provided. If these levels are not managed, nutrient disorders can develop. This Alert provides resources to help keep your crops on track.

Containerized culinary herbs are popular among consumers and thus, an important component of many greenhouse growers' product mix. Managing substrate pH and providing adequate nutrition is essential to optimize plant growth, development, and yield of containerized culinary herbs. This e-GRO Alert provides a photographic guide of substrate pH and nitrogen concentration research on containerized basil (Fig. 1), cilantro (Fig. 2), dill (Fig. 3), parsley (Fig. 4), rosemary (Fig. 5), and sage (Fig. 6).

Substrate pH can be influenced by several factors including the substrate components, amount of limestone to adjust initial pH, irrigation water alkalinity, fertilizer type, and the species grown. When substrate pH drifts above or below the optimal range of 5.8 to 6.2 or when plants are under or overfertilized, plant growth can be negatively affected and/or nutritional



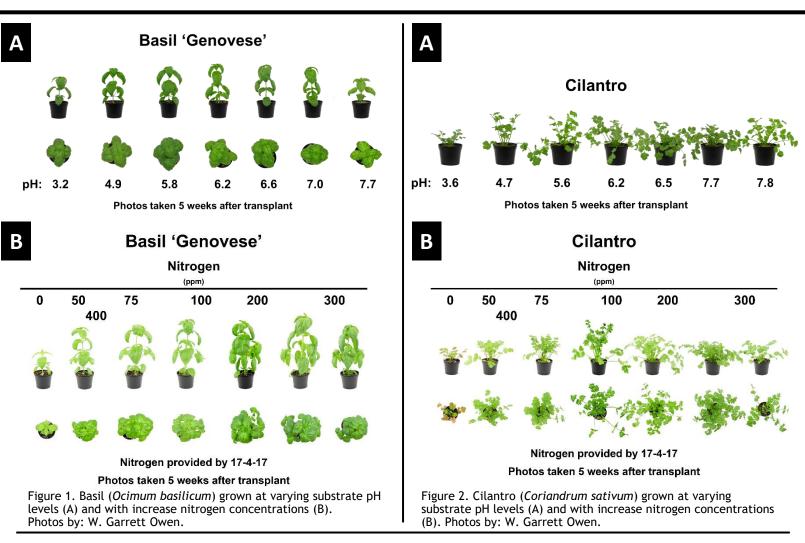
Reprint with permission from the author(s) of this e-GRO Alert.

disorders can develop. Nutritional disorders can also be induced by other cultural practices and environmental conditions such as overwatering and cold root-zone temperatures. Growers should be mindful that diagnosing suspected nutrient disorders requires testing because visual symptoms vary among species, nutrients, and the location in which they develop within the plant.

To avoid pH and soluble salt [referred to as electrical conductivity (EC)] induced nutritional disorders, growers should implement an in-house nutritional monitoring program. For instance, growers can use recommended 1:2 Extraction, saturated media

www.e-gro.org

GRO





extraction, or PourThru methods to determine and monitor substrate pH and EC values. To learn more about these methods and steps, refer to: <u>e-GRO Alert 6-37: Monitoring pH</u> and EC of Growing Medium. While establishing an in-house nutritional monitoring program is a quick and simple method to determine substrate pH drift or if crop nutritional requirements are being met, submitting irrigation water, fertilizer solution, substrate, and/or plant tissue to analytical labs for nutrient analysis is also helpful to diagnosis nutritional disorders. To learn more about these procedures, refer to:

- <u>e-GRO Alert 9-6: Target Leaf Tissue Sampling for Precise Nutrient Diagnosis</u>
- e-GRO Alert 9-10: Sampling Irrigation Water for Routine Lab Analysis
- e-GRO Alert 10-1: Sampling Substrates for Routine or Diagnostic Lab Analysis

Once you have obtained your test results, interpret the data my referencing optimal ranges or values for the chemical composition of substrates, irrigation water, and leaf tissue. For recommended species-specific substrate pH and EC values, leaf tissue concentrations, and corrective procedures for high and low substrate pH and EC, refer to <u>e-GRO Nutritional Monitoring</u> factsheets:

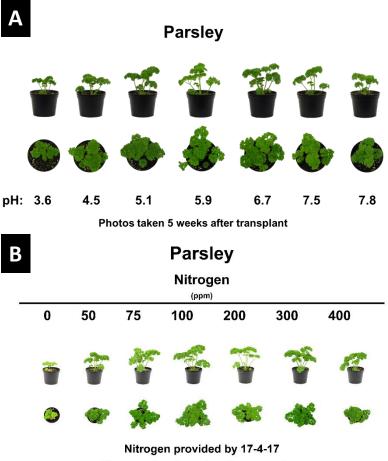
- <u>Basil</u> <u>Cilantro</u> <u>Dill</u>
- <u>Parsley</u>
  <u>Rosemary</u>
  <u>Sage</u>
  - www.e-gro.org






Photos taken 8 weeks after transplant

Figure 5. Rosemary (*Rosmarinus officinalis*) plants grown at increasing nitrogen concentrations from 0 to 400 ppm N. Under and overfertilization affects plant growth. Photos by: W. Garrett Owen.



Photos taken 5 weeks after transplant

Figure 4. Parlsey (*Petroselinum crispum*) grown at varying substrate pH levels (A) and with increase nitrogen concentrations (B). Photos by: W. Garrett Owen.



Photos taken 5 weeks after transplant

Figure 6. Sage (*Salvia officinalis*) plants grown at increasing nitrogen concentrations from 0 to 400 ppm N. Under and overfertilization affects plant growth. Photos by: W. Garrett Owen.

# e-GRO Edible Alert - 2023

# e-GRO Alert

## www.e-gro.org **CONTRIBUTORS**

Dr. Nora Catlin Floriculture Specialist Cornell Cooperative Extension Suffolk County

Dr. Chris Currey Assistant Professor of Floriculture Iowa State University ccurrey@iastate.edu

nora.catlin@cornell.edu

Dr. Ryan Dickson Greenhouse Horticulture and Controlled-Environment Agriculture University of Arkansas ryand@uark.edu

Thomas Ford Commercial Horticulture Educator Penn State Extension tgf2@psu.edu

Dan Gilrein Entomology Specialist Cornell Cooperative Extension Suffolk County dog1@cornell.edu

Dr. Chieri Kubota Controlled Environments Agriculture The Ohio State University kubota.10@osu.edu

Heidi Lindberg Floriculture Extension Educator Michigan State University wolleage@anr.msu.edu

Dr. Roberto Lopez Floriculture Extension & Research Michigan State University rglopez@msu.edu

Dr. Neil Mattson Greenhouse Research & Extension Cornell University neil.mattson@cornell.edu

Dr. W. Garrett Owen Sustainable Greenhouse & Nursery Systems Extension & Research The Ohio State University owen.367@osu.edu

Dr. Rosa E. Raudales Greenhouse Extension Specialist University of Connecticut rosa.raudales@uconn.edu

Dr. Alicia Rihn Agricultural & Resource Economics University of Tennessee-Knoxville arihn@utk.edu

> Dr. Debalina Saha Horticulture Weed Science Michigan State University sahadeb2@msu.edu

Dr. Beth Scheckelhoff Extension Educator - GreenhouseSystems The Ohio State University scheckelhoff.11@osu.edu

> Dr. Ariana Torres-Bravo Horticulture/ Ag. Economics Purdue University torres2@purdue.edu

Dr. Brian Whipker Floriculture Extension & Research NC State University bwhipker@ncsu.edu

Dr. Jean Williams-Woodward Ornamental Extension Plant Pathologist University of Georgia jwoodwar@uga.edu

### Copyright ©2023

Where trade names, proprietary products, or specific equipment are listed, no discrimination is intended and no endorsement, guarantee or warranty is implied by the authors, universities or associations.

# **Cooperating Universities**

# Cornell CALS

College of Agriculture and Life Sciences

**Cornell Cooperative Extension** Suffolk County









MICHIGAN STATE 









## In cooperation with our local and state greenhouse organizations

